Jesse Hall Elementary School

2023-2024 SCHOOL PERFORMANCE PLAN



Student Success Goal

Based on Smarter Balanced Assessment (SBAC) scores in Spring of 2024, our school will increase by 5% in the Overall Mathematics Catch Up category.

To support students to achieve this goal, we will:

1. Spring SBAC data in 4th and 5th grade.

Student, Staff, and Family Partnerships Goal

During the 2023-2024 school year, Jesse Hall will welcome at least 75% of our families back into our school building during specific family centered events including our Welcome Back Ice Cream Social, Back to School Night, Book Fair, Science Night, Family Literacy Club, Conference week and the universal use of Class Dojo to communicate with all stakeholders.

To support students and families to achieve this goal, we will:

1. Attendance at events, sign in sheets and feedback forms.

Resources for Parents and Families

Quick Tips for Parents and Families

Get involved! Contact Shannon Bourquin-Rogers for information about volunteering with our school.

Stay connected! Let the front office know if your phone number, email, or home address has changed.

Know your child's teachers! We are here to support your child's learning journey.

Resource Links

Infinite Campus Parent Portal

See your child's grades, assignments, attendance information and important updates

www.washoeschools.net/ICparent

Family Resource Centers

Basic needs assistance, resource referrals, and help with accessing services like SNAP

www.washoeschools.net/FRC

Care Solace

Free and confidential help to access mental health care providers in your community

www.washoeschools.net/Care

Hall Elementary

2022-2023



OUR WCSD PROMISE

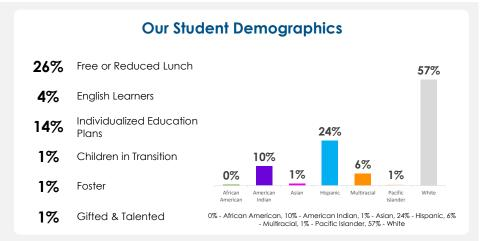
We will know every student by NAME, STRENGTH AND NEED so they graduate prepared for the future they choose and we will deliver on this promise in partnership with our

FAMILIES and COMMUNITY.



Total Enrollment

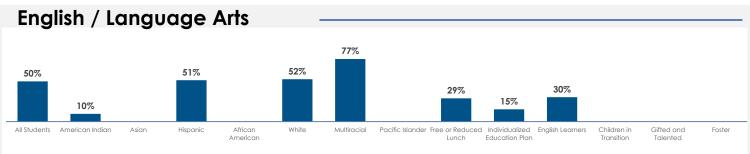
445



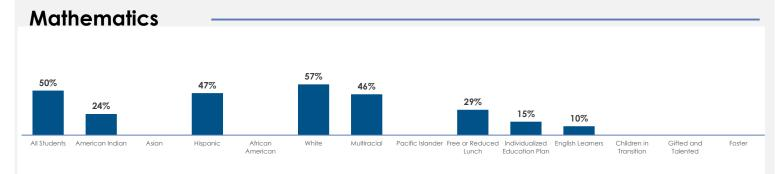


Smarter Balanced Assessment Percent Achieving 'At or Above' Standard





English / Language Arts: Percentage achieving "At or Above" standard (2022-2023): 50% - All Students, 10% - American Indian, * - Asian, 51% - Hispanic, * - African American, 52% - White, 77% - Multiracial, * - Pacific Islander, 29% - Free or Reduced Lunch, 15% - Individualized Education Plan, 30% - English Learners, * - Children in Transition, * - Gifted and Talented, * - Foster



Mathematics: Percentage achieving "At or Above" standard (2022-2023): 50% - All Students, 24% - American Indian, * - Asian, 47% - Hispanic, * - African American, 57% - White, 46% - Multiracial, * - Pacific Islander, 29% - Free or Reduced Lunch, 15% - Individualized Education Plan, 10% - English Learners, * - Children in Transition, * - Gifted and Talented, * - Foster



23%

Percentage of students achieving 'At or Above' Standard



11%

Percentage of students missing 10% or more of school days

Scan to see more data!



^{*} Data are intentionally left blank when the student population that makes up the data point are less than 10 (N < 10).